











## Datasheet

**Differential Pressure Transmitter** 

SUP-2051



Committed to process automation solutions

Tel: 86-15158063876

E-mail: info@supmea.com

www.supmea.com



## **Datasheet**

# **Differential Pressure Transmitter SUP-2051**

Differential pressure transmitter SUP-2051 is suitable to measure liquid, gas, or steam flow as well as liquid level, density and pressure. SUP-2051 outputs a 4~20 ma DC signal corresponding to the measured differential pressure. Its highly accurate and stable sensor can also measure the static pressure which can be shown on the integral indicator or remotely monitored via HART communications. Other key features include quick response, remote set-up using communications, self-diagnostics and optional status output for pressure high/low alarm.

## **Applications**

- Industrial control
- Chemical field
- Electricity
- Metallurgy
- Petroleum industry
- Forging industry
- Water affairs
- Brewing

#### **Features**

- Full range coverage: 0 ~ 1KPa ~ 3MPa
- High precision mono c-Si technology: 0.075%
- Super static pressure detection performance
- The central sensing unit adopts high-precision silicon technology
- Patented double overload protection diaphragm design, one-way overpressure up to 40MPa
- The upper and lower limits of the range can be adjusted arbitrarily, with wider adaptability
- Optional multi-parameter output application
- EMC complies with the latest national standards



SUP-2051



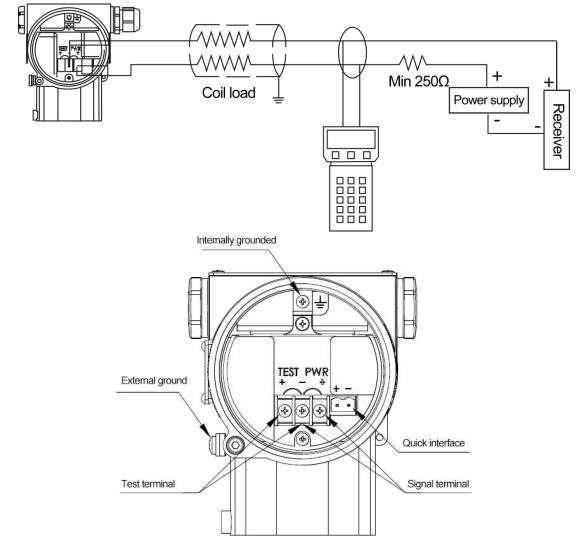
Parameters	
Product	Differential Pressure transmitter
Model	SUP-2051
Measure range	-100kPa···0∼0.1kPa···3MPa
Indication resolution	0.075%FS;±0.1%FS;0.5%FS
Stability	$\pm$ 0.1%FS/3 years
Power supply output	Two wire 4~20 mA output (12V~42V, Standard 24V) 4~20 mA+HART(12~42V, Standard 24V)
Up time	<15s
Ingress protection	IP67
Sensor Body	316L stainless steel
Pressure Limits	3.5kPa abs. to maximum working pressure
Ambient Temperature	-40 to $85^\circ\!$
Medium Temperature	-40~100℃
Storage temperature	-50~85 $^{\circ}$ C/ -40 to 85 $^{\circ}$ C with LCD display or fluorine rubber sealing
Working Pressure Limits (Silicone oil)	Maximum working pressure:16MPa,25MPa,40MPa
Isolating Diaphragm	316L stainless steel / Hastelloy; C/Gold plated on 316L/FEP; plated on 316L/Tantalum
Cover Flange	316 stainless steel
Nuts and Bolts	304 stainless steel
Process Connector	316 stainless steel
Fill fluid	Silicone oil/Fluorinated oil
Process Connector Gasket	Perbunan (NBR) /Viton (FKM) /Teflon(PTFE)
Amplifier Housing	Aluminum with epoxy resin coat
Housing Gasket	Perbunan (NBR)
Name plate and tag	304 stainless steel
Product shell	Aluminum alloy, the appearance of epoxy coating
Load Resistance	R= (U-12)/21mA;U:Supply voltage



Nominal range	Lower range limit	Upper range limit	Ambient temp error	Rated work pressure			
0.400Da4kDa	1kDe	±(0.45×TD+0.		0.2MPa(Standard)			
0-100Pa∼1kPa	-1kPa	ТКРА	%FS	7MPa(Optional)			
0-200Pa∼6kPa	00Pa∼6kPa -6kPa 6kPa ±(0.30×TD+0.20)						
0-200Fa *0KFa	-OKF a	UNFA	%FS				
0-400Pa $\sim$ 40kPa	-40kPa	40kPa	. (0.00 TD . 0.40)	16MPa/25MPa/40MPa			
0-2.5kPa $\sim$ 250kPa	-250kPa	250kPa	±(0.20×TD+0.10) %FS				
0-30kPa $\sim$ 3MPa	-500kPa	3MPa	70F3				
Note: TD=maximum range/adjustment range, if TD>10, the accuracy is: ±(0.0075×TD)%							

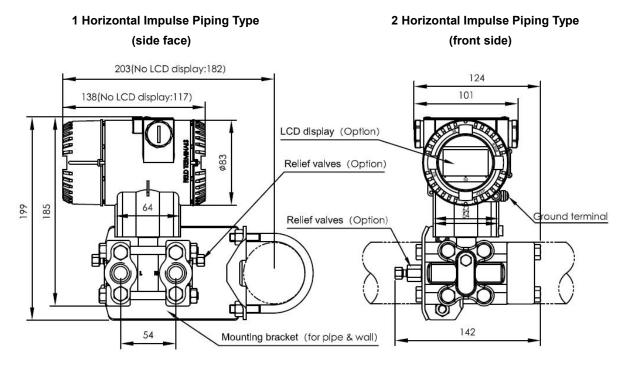
## Wiring

Since the transmitter does not have a power switch, the system must be equipped with an overcurrent protection or power cut-off device. Check that the operating voltage is the same as specified on the nameplate. The output signal of the power box shares a pair of phase wires. Electrical connections can be made with terminal blocks via NPT1/2 or M20x1.5 cable entries. The wire connection terminal can be connected to wires with a cross-sectional area of less than 2.5mm.



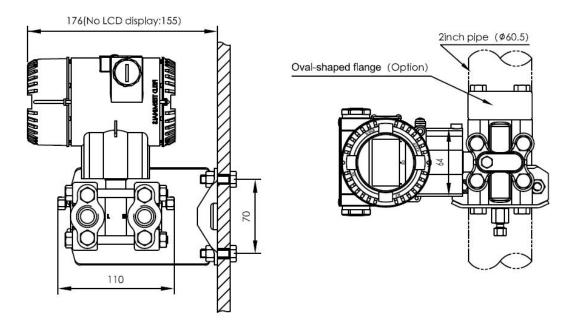


## **Dimension**



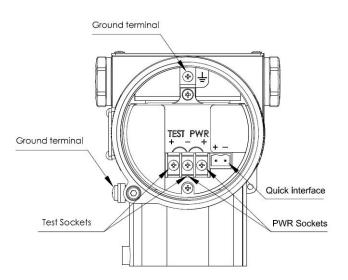
3 Horizontal Impulse Wall mounting Type

4 Vertical Impulse Piping Type



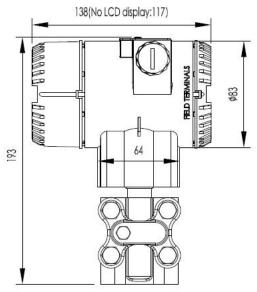


### 5 Terminal Configuration

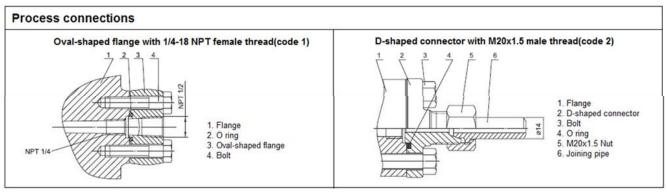


Note: Quick interface functionally equivalent to the signal terminal

### 6 Vertical mounting flange (Code V)



## 7 Process connections Description





# Ordering code

SUP-2051-E	)-RT1-	J1-I	DT0-C	) 1-E	)1-l	8-Ele	6-V1	-DM	1-FT1	-GQ1	-IP1-H	IM3-1	M1		Description
															Differential Pressure
SUP-2051 -	-	-	-	-	-	-	-	-	-	-	-	-	-		transmitter
Type D														_	Differential Pressure
	RT1														0-100Pa···1kPa
	RT2													_	0-200Pa···6kPa
Range	RT3													_	0-400Pa···40kPa
	RT4													_	0-2.5kPa···250kPa
	RT5													_	0-30kPa···3MPa
		J1													0.075%FS
Accurac	y	J2													0.1%FS
		J5													0.50%FS
			DT0												No display
Displa	ay		DT3												LCD
			DT4												OLED
Transn	nit outp	out		01											4~20mA
Com	munica	atior	า		D1										HART
						18									NPT1/4 internal
						10								_	thread
l I	nstalla	ition				19									NPT1/2 internal
														_	thread
						I10								_	M20*1.5 Outer thread
Ele	ectrica						EI6							_	M20*1.5
	Pov	ver s	supply	y				V1						_	12~42V
									DM1					_	316 stainless steel
									DM2					_	HC
									DM3					_	TI (range>40kPa)
	Mem	braı	ne ma	ateri	al										316 stainless steel
									DM4						coating FEP film
														_	(range>40kPa
									DM5						316 stainless steel
	т	n.c	t t:11:		J4:	<b>~</b> r				ГТ⊿				_	gold -plated film
	ıy	pe c	of fillin	ıg sc	JIUII	ווט				FT1	GO1			_	Silicon oil  Nitrile rubber seal
											GQ1			_	
		Sea	ling c	ircle	ma	teria	ıl				GQ2				Fluorine rubber sealing ring
											GQ3			-	PTFE sealing ring
			Ingre	229	nrot	ectic	'n				JQJ	IP1		-	IP65
			myr	ပပ	ρισι	COLIC	/11					11 1			11 00



shell material HM	3	Aluminum shell
Thread material	TM1	304 stainless steel
mead material	I IVI I	thread