

Ultrasonic level transmitter

Committed to process automation solutions

Datasheet



SUP-MP



The ultrasonic level transmitter is a low-cost, non-contact and easy-to-install measurement device. It is able to meet the every-day needs of commercial production, as well serving a more specialized role in the technologically advanced aerospace industry, thus placing it firmly in the category of high-level measurement technology. Unlike other level indicators with limited uses, the easy-to-install ultrasonic level indicator is a highly accurate device with enough specialized uses to ensure that the needs of the customer are met.

Features

- Non-contact.
- Not effected by material property, such as pressure environments, viscosity and specific gravity.
- Integrated keypad with security code.
- Easy installation and low operating costs.
- Can be used in a versatile of application .
- Maintenance-free.

- Easy to set program no need to train personal.
- Fully isolated analog 4-20ma output.
- Better accuracy and stability in difficult conditions.
- Internal temperature compensation improves accuracy

Main Function

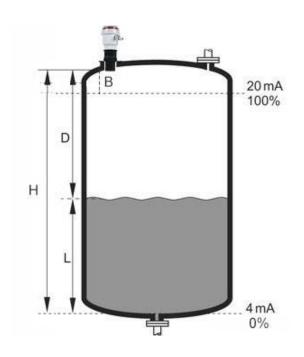
- 1. Level measurement
- 2. Distance measurement
- 3. Volume measurement.
- 4. Pump control

Principle

The principle of operation of the ultrasonic sensor system is to use the ultrasonic pulses which are transmitted by the transducer to the surface to be monitored and are reflected back to the transducer, the time period between transmission and reception of the sound pulses is directly proportional to the distance between the transducer and surface

The latest microcomputer technology and the proven processing software select the level echo from among any number of false echoes and calculate the exact distance to the product surface.





B = Blanking distance

D =Distance from transducer to material surface

L = Height in silo

The distance D is determined from the velocity of sound and the time period t by the formula:

$$D = V*T/2$$

Example:

With the velocity of sound = 334.1 M/s, a time period of 60m/s corresponds to a transmission path of 20.046M and thus to a distance of 10.023M.

An integrated temperature sensor detects the temperature in the vessel and compensates the influence of temperature on the signal running time.

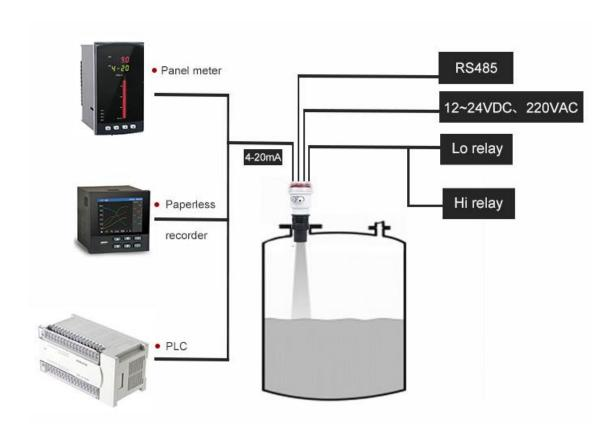


Display

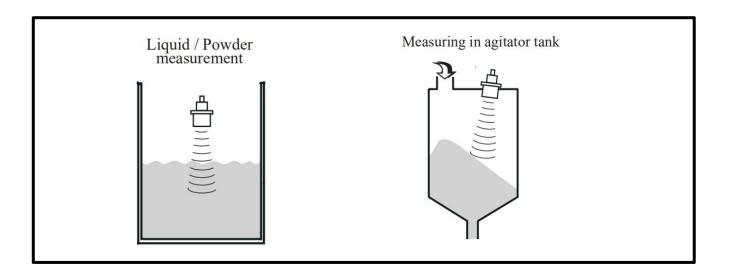


Application

- Sewage/waste water/tapwater treatment equipment. Such as silos, open tanks, dams and wells.
- Liquids such as edible-oils, sauces and beverages.
- Chemical material such as solvent, paints, carbonic acid, water lime slurry and wax.
- Granular materials such as flour, wheat and corn.
- Chemical fibers, petrochemical materials such as plastic powders, plastic granules and plastic chips.







Parameter

Measure Range:	5m,10m(Optional)			
Blind zone:	≤0.35m			
Beam angle	8° (range 5m),10° (range 10m)			
Accuracy:	0.5%F.S			
Display:	OLED			
Display resolution:	1mm or 0.1%FS			
Power:	18~28VDC			
Power consumption:	5W			
Output (optional):	$4\sim$ 20mA RL>500Ω(standard) RS485 2 relays (AC: 3A 250V)			
Working temperature	-20~60℃			
Storage temperature	-20~70℃			
Relative humidity	(10~85)% (no condensation)			
Temperature compensation	Automatic			
Installation:	Thread / Flange			
Ingress Protection:	IP65			
Measure type	Level / Distance			



Installation

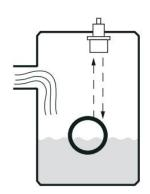
Keep transducer perpendicular to liquid.






Mount the transducer away from the inlet to avoid false echoes.



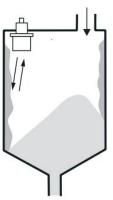


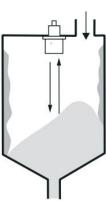
The transducer should not be mounted too close to the tank wall, the bracket can cause strong false echoes.






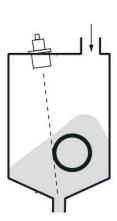
The transducer should not be mounted too close to the tank wall, the build-up on the tank wall cause false echoes.



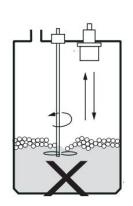


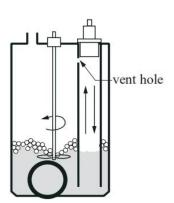
When you mount the transducer on the solid tank, the transducer must point to the tank outlet.





As is illustrated by the figure on the right, the transducer should be mounted on the top of guide tube to prevent the false echoes from turbulence and foam. The guide tube should come with a vent hole at top of the tube to allow the liquid vapor go out of the tube.





Technology Park, Hangzhou Economic Development Area, 310018, Hangzhou, China



Ultrasonic level transmitter									
Model								Description	
	-	-	-	-	-	-	-	- Description	
Model	MP							Integrated Type Ultrasonic Level Transmitter	
Measurement Range	and	С						5m, G2	
Thread Type		D						10m, G2	
Probe Material			NS					Plastic ABS	
			N6					Polytetrafluoroethylene (PTFE)	
Accuracy K						0.5 Class			
A1							2-Wire 4-20mA		
Output and Power Supply SP				SP			4-20mA + Dual SPST + RS485, 24VDC		
SG							4-20m + Dual SPST, 24VDC		
Electrical Interface, Housing Material, and Ingress Protection					WB		M16×1.5 Cable Gland, Plastic ABS, IP65		
Accessing						EA	L-shaped Stainless Steel Mounting Bracket, 0.8m		
Accessories						EC	Polycarbonate (PC) Protective Cover		

Supmea

Headquarters

5th floor,Building 4,Singapore Hangzhou Science Technology Park,No. 6 street, Hangzhou Economic Development Area,Hangzhou 310018,China

Singapore

2 Venture Drive #11-30 Vision Exchange Singapore

Philippines

Majestic Subdivision, Lot 1, 1800 Rainbow St, Marikina, 1811 Metro Manila, Philippines

☑ info@supmea.com

@ www.supmea.com

Supmea Automation Co.,Ltd.